

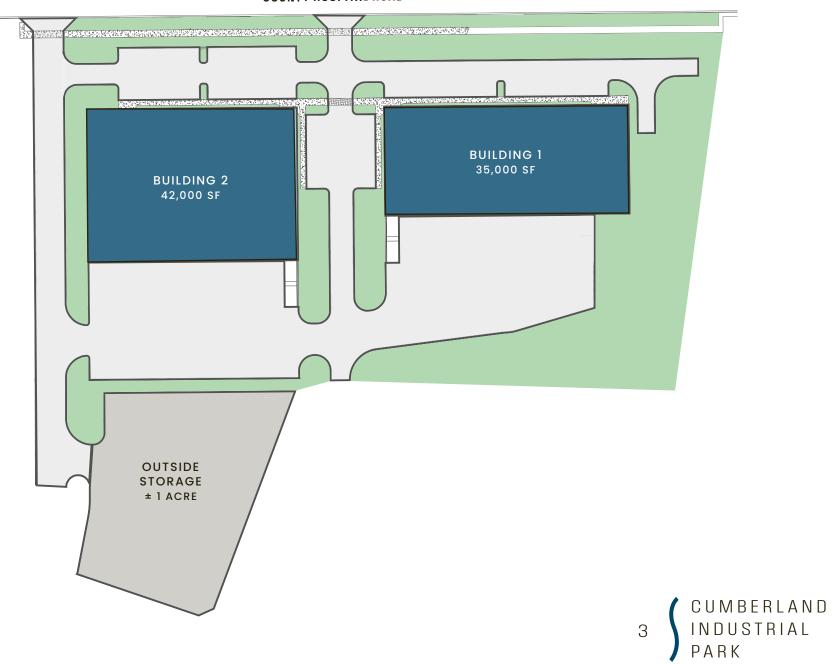
PROPERTY HIGHLIGHTS

- Brand New Class A Industrial Park
- Q4 2024 Delivery
- 35,000 SF and 42,000 SF Available
- ± 1 Acre Outside Storage Available
- 2 x (400) Amp Service Per Building
- ESFR Sprinklers
- 60 Mil TPO Roof Membrane
- Concrete Tilt Up Construction



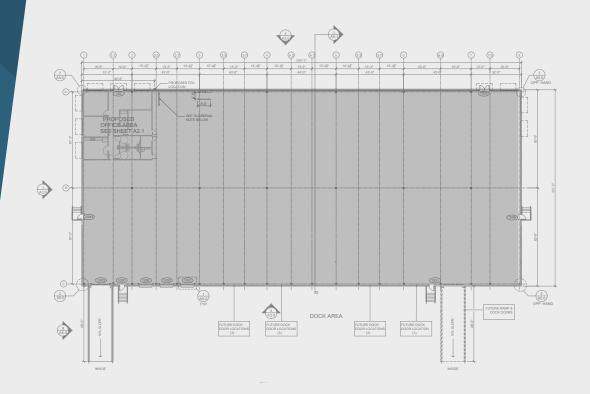


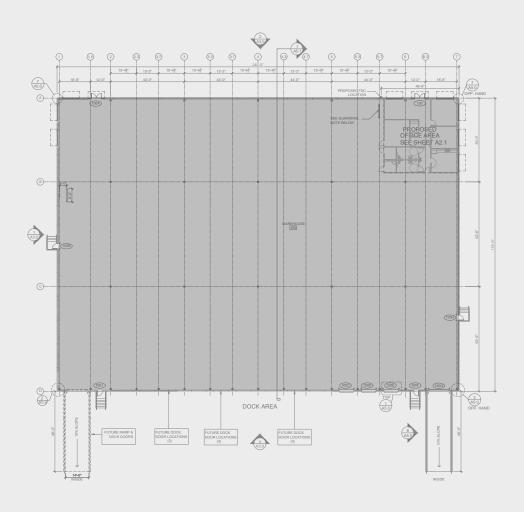
COUNTY HOSPITAL ROAD



BUILDING ONE

- 35,000 SF
- 28' 30'6" Clear Height
- BTS Office
- Three (3) 9' x 10' Docks (10 Additional Knockout Panels)
- One (1) 12' x 12' Ramped Drive-In Door
- Single Column Line 62'6" x 43' Spacing
- Concrete Tilt Up Construction
- 130' Truck Court Depth





BUILDING TWO

- 42,000 SF
- 29' 32'6" Clear Height
- BTS Office
- Three (3) 9' x 10' Docks (9 Additional Knockout Panels)
- One (1) 12' x 12' Ramped Drive-In Door
- 62'6" x 44' Column Spacing
- 130' Truck Court Depth



LOCATION OVERVIEW

- 1.4 Miles to Briley Pkwy
- 3.3 Miles to I-65
- 3.9 Miles to I-40
- 4.1 Miles to I-24
- 4.8 Miles to John C. Tune Airport
- 5.4 Miles to Downtown Nashville
- 12.4 Miles to Nashville Internaitonal Airport





R E G I O N A L O V E R V I E W

- Nashville's accessibility is unmatched with the convergence of three major interstates (I-24, I-40, and I-65) within the city
- An estimated 72% of the United States population can be reached by 2-day ground delivery
- Approximately half of the United States population resides within a 650-mile radius of Nashville/Davidson County, with over 12 million people living within a 2.5-hour drive
- Around 75% of major United States markets are accessible within a 2-hour flight



CUMBERLAND INDUSTRIAL PARK

CONTACT US

Madison Wenzler p 615.621.1097 m 615.390.7941 mwenzler@realsitecommercial.com

Ronnie Wenzler, SIOR p 615.621.1100 m 615.414.8094 rwenzler@realsitecommercial.com

©2023 Realsite. All rights reserved. The information contained in this communication is strictly confidential. This information has been obtained from sources believed to be reliable but has not been verified. NO WARRANTY OR REPRESENTATION, EXPRESS OR IMPLIED, IS MADE AS TO THE CONDITION OF THE PROPERTY (OR PROPERTIES) REFERENCED HEREIN OR AS TO THE ACCURACY OR COMPLETENESS OF THE INFORMATION CONTAINED HEREIN, AND SAME IS SUBMITTED SUBJECT TO ERRORS, OMISSIONS, CHANGE OF PRICE, RENTAL OR OTHER CONDITIONS, WITHDRAWAL WITHOUT NOTICE, AND TO ANY SPECIAL LISTING CONDITIONS IMPOSED BY THE PROPERTY OWNER(S). ANY PROJECTIONS, OPINIONS, OR ESTIMATES ARE SUBJECT TO UNCERTAINTY AND DO NOT SIGNIFY CURRENT OR FUTURE PROPERTY PERFORMANCE.

FOR LEASE

NEW Class A Industrial Park Q4 2024 Delivery 35,000 SF and 42,000 SF



1600 County Hospital Road | Nashville, TN 37218